





Business Overview





Ranked top tyre company in the world





С
а

100+ Countries of Operations around the world



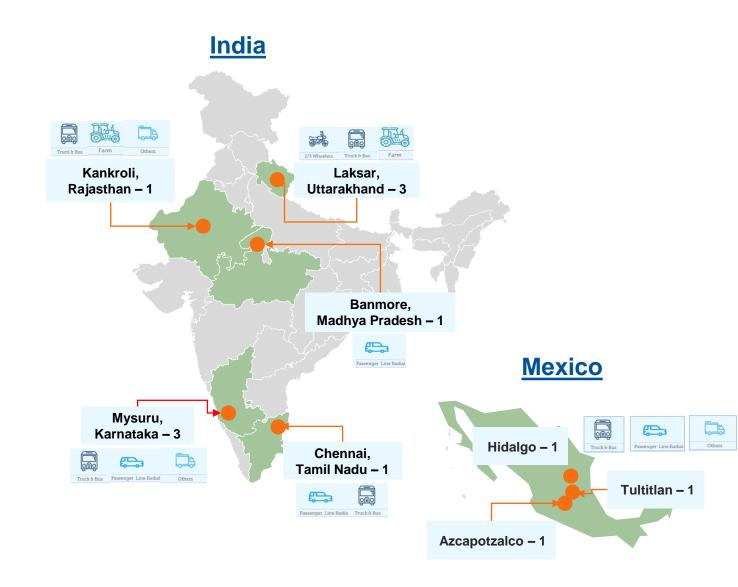




Innovation at JK Tyre

- Pioneer of radial technology in India and No. 1 in Truck/Bus Radial (TBR) manufacturer
- State-of-the-art Centralized Tech Centre at Mysore "Raghupati Singhania Centre of Excellence (RPSCOE)"
- Ist company in India with OE fitment of tubeless passenger radials. Also, 1st in India to launch high performance H, V and Z-rated passenger radial tyres
- Acquired smart tyre technology start-up to revolutionize Indian tyre market – First in India to launch Tyre Pressure Monitoring System (TPMS) based on sensor technology
- Globally among the top 3 in lowest energy consumption





Annual Capacity by Product Line – Volumes in Million



Manufacturing Facilities - 12 Installed Capacity - 6,22,000 MT ~33 million tyres annually Capacity Utilization FY23 – ~86%

Digital Marketing Initiatives



	Social Media	Content Marketing	Google My Business
1 Consistent Social Media Presence			Google My Business
2 Content Oriented Digital Marketing		Constrained UP or My/233 UP or My/233 <	G
3 Google My Business &	No.1 Tyre Brand at Social Media in terms of Followers at Facebook & Instagram	Tyre Industry Highest no. of views at YouTube 77Mn+ for You Tube Campaign	600+ Brand Shops listed at Google My Business and being optimized to have better visibility
Always-On-Search			at Google Search
	E-Commerce	Lead Gen. & Re-Targeting	Awards
4 E-Commerce Associations		"T<u>y</u>re Plex	y N
with Leading Platforms :	amazon Flipkart	🛟 CarDekho 🔰	a celle
CarDekho & TyrePlex	To give our customers an	For Lead Generation & Re-	Leader in Digital Transformation,
Lead Generation	alternate touch point to explore and buy JK Tyre	targeting the prospective customers looking for Tyre at Google	Motorsports & Digital PR, Best campaign in Automotive category 'Zindagi ke Pahiye' & Campaign
Re-Targeting		Coogle	of the Year by World Digital Marketing Congress

Extensive Distribution Network and Customer Connect



Extensive Distribution Network

India Distribution Network

- ✤ 6,000+ Dealers
- 500 Distributors
- Tie up with 1260 Fleet Operators
- Tie up with 3 Oil Marketing Companies
- 146 Sales, Service and Stocking Points
- ✤ 28 Regional Offices

Mexico Distribution Network

- ✤ 97 Dealers
- Network of 144 third party dealers/distributors
- Network of 34 Distributors for Exports

Other Geographies Network

- 76 Distributors in Middle East and South East Asia
- 61 Distributors in Africa
- 60 Distributors in North and Latin America



64 JK Tyres Truck Wheels

Fully equipped Tyre service centre offering Total Tyre Solutions



626 JK Tyre Steel & Xpress Wheels



69 JK Re-tread centres

Exclusive passenger car tyre retailing & services Value added services such as re-treading

Mega Customer Interaction Programs (CIPs)



4500+ Fleet owners across 40 CIPs



9000+ Farmers across 55+ Kisan Mitra Program

Earnings Presentation •









Arun K. Bajoria Director & President – Int.



Anuj Kathuria President - India



A. K. Kinra Financial Advisor



Sanjeev Aggarwal CFO



V. K. Misra Technical Director



Dr. R. Mukhopadhyay Director (R&D)



A. K. Makkar Manufacturing Director



Srinivasu Allaphan Marketing Director



Ashish Pandey Sr.VP–Materials



Bharat Aggarwal Head - International Trade





Pravin Chaudhari ED – JK TORNEL

Strong R&D Capabilities



Technology – Global Tech Centre (RPSCOE):

- Centralized Tech Center in Mysore, Karnataka with more than 200 R&D and Technology Scientist and Engineers in following facilities: HASETRI - Asia's first and India's foremost highly versatile and State-of-the-art Tyre / Elastomer Institute and JK Tyre Tech Centre
- R&D efforts focused in the field of advanced materials, alternate materials, nanotechnology, process and product simulations, predictive technology, advanced tyre mechanics, etc.
- India's Biggest Anechoic chamber for Noise and Vibration Analysis capable to test all tyres including truck tyres.
- Green Technology Eco-range of tyres for cars, buses and two wheelers with ultra low rolling resistance.



R&D activities aimed at offering technologically advanced products to gain higher market share and enhanced profitability

Innovative Products Gaining Traction



TBR - JUH XF & JDH XF

- ✓ Fuel Saver Technology Design
- ✓ Low RRC & Low Noise
- ✓ High Mileage



PCR – UX Royale

- ✓ 5 Rib Asymmetric Design
- ✓ Stable Shoulder Tread Blocks
- Variable Draft Groove Technology



Puncture Guard Tyre

- ✓ Self-repair multiple punctures
- Hassle-free ride throughout life
- ✓ Better Traction & Ride Comforts



2 wheeler - Blaze

- ✓ High Speed Stability
- Ride Comfort & Smooth Cornering
- ✓ High Mileage & Better traction





Levitas Ultra (UHP)

- ✓ Utmost Comfort
- ✓ Low Cabin Noise & high durability
- ✓ Shortest braking distance



Farm - Shresth

- ✓ Step Lug Design & Superior Tread
- ✓ Superior Dimensions & aesthetics
- ✓ High Load Caring Capacity & Control

Product Portfolio Differentiation



Smart Tyres

Recently acquired smart tyre technology start-up to revolutionize Indian tyre market - First in India to launch Tyre Pressure Monitoring System (TPMS) based on sensor technology

Key Features and Benefits Reduces fuel bills by Enhances tyre life increasing fuel efficiency Offers real time asset Reduces breakdowns tracking to avoid tyre theft Enables real time mobile application based alerts for & inflation temperature breeches How does it work? 0 The Treel care Our inbuilt app also gives These alerts smart tyre A signal is sensors detect

a change in tyre

pressure or

temperature

you complete wirelessly sent are instantly control of other to your Treel displayed on vehicle the screen care app

maintenance

features

Green Tyres

"Green tyre" technology increases fuel efficiency thereby conserving natural resources

Key Characteristics

Use eco-friendly materials leading to reduced emissions and increased tyre life-cycle

Offer reduced rolling resistance (RRC) of up to 40% - today we have one of the lowest rolling resistance Tyre in supply

compromise in safety globally No benchmarked and certified by European test agency (ECE R117)






Key Customers







Gaining OEM footprint and volumes across segments



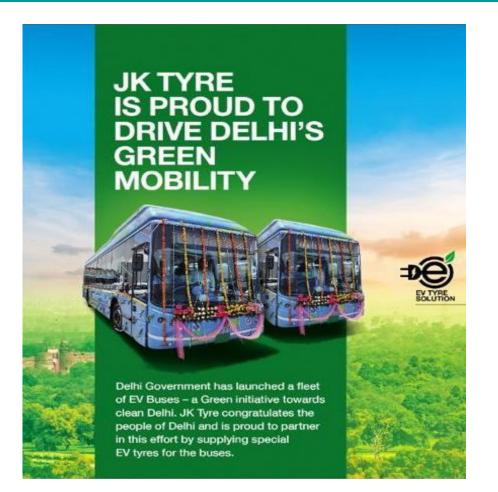


JK Tyre unveils complete range of EV-specific smart radial tyres

EV Tyres range

Developed a complete range of electric vehicle (EV)-specific Smart radial tyres for all categories of trucks, buses, LCVs and passenger cars in India.





Innovation and technology are our core pillars and our product is ahead of its time to meet need of customers and industry

Key Marketing Initiatives







LEVITAS ULTRA (UHP TYRE)

- Best in class ride quality & experience
- Lowest cabin noise & high cornering stability
- Shortest braking distance in dry & wet conditions
- Speed Rating W and Y with 5 star fuel savings

Launch of "The Levitas Ultra (Ultra High Performance) – Made for Dream Machines"

TOTAL CONTROL

Key Marketing Initiatives





INDIAN CAR OF THE YEAR 2023 KIA CARENS



PREMIUM CAR AWARD 2023 MERCEDES-BENZ EQS 580





INDIAN MOTORCYCLE OF THE YEAR 2023-ROYAL ENFIELD HUNTER



GREEN CAR AWARD 2023 KIA EV6

Presented 18th edition of ICOTY & IMOTY Awards 2023, most coveted awards, a platform created by JK Tyre.

Earnings Presentation • 14

Brand Accolades



THE ECONNECTIONS + * COONEC BRANDS OF INDIA 2022 Made In India

An Iconic Win, 4th Time in a Row!

JK Tyre is proud and honoured to feature among the Iconic Brands of India 2022 at the 5th Edition of The Economic Times Iconic Brands of India

Recognised for "ET ICONIC BRANDS OF INDIA 2022"

TYRE



Conferred "SUPER BRANDS 2023"

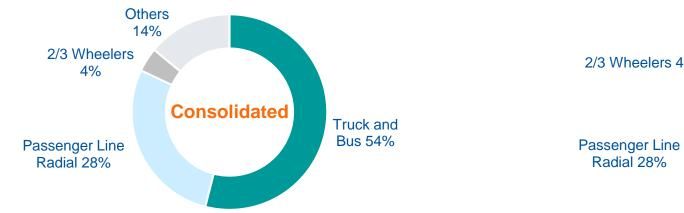
Revenue Segmentation : End User Market

JETYRE TOTAL CONTROL

Revenue Mix by Market – FY23

Q4FY23









Q4FY23 & FY23 **Performance Review**



	Consolidated				Standalone			
(Rs. Crore)	Q4FY23	Q3FY23	Q4FY22	y-o-y change	Q4FY23	Q3FY23	Q4FY22	y-o-y change
Turnover	3,645	3,623	3,320	10%	2,404	2,488	2,170	11%
EBITDA Margin	389 10.7%	349 9.6%	236 7.1%	65% +360 bps	231 9.6%	218 8.7%	140 6.5%	65% +310 bps
PBDT (Cash Profit)	263	228	135	95%	158	147	83	90%
РВТ	168	113	44	3.8x	98	84	28	3.5x
PAT Margin	112 3.1%	67 1.8%	38 1.2%	2.9x +190 bps	67 2.8%	54 2.2%	26 1.2%	2.6x +160 bps
EPS (Rs)	4.37	2.66	1.63	2.7x	2.71	2.18	1.06	2.6x



	Consolidated			Standalone		
(Rs. Crore)	FY23	FY22	% change	FY23	FY22	% change
Turnover	14,681	12,020	22%	9,649	8,062	20%
EBITDA Margin	1,334 9.1%	1,110 9.2%	20% (10) Bps	806 8.4%	731 9.1%	10% (70) Bps
PBDT (Cash Profit)	880	691	27%	549	501	10%
PBT	411	309	33%	270	264	2%
PAT Margin	263 1.8%	201 1.7%	31%	184 1.9%	183 2.3%	Flat
EPS (Rs)	10.64	8.53	25%	7.45	7.43	Flat



Key Business Highlights

- Recorded high revenues of Rs.14,681 crore, driven by strong domestic demand with buoyancy witnessed in OEM segment.
- Operating margins recovered sequentially to 10.7% in Q4FY23 aided by softening in input costs.
- 3. Subsidiaries, Cavendish (CIL) and Tornel reported significant improvement in revenues and profitability.
- 4. Cavendish Industries turned net positive during the year.
- 5. Net debt stood at Rs.4,518 crore in FY23 viz-a-viz Rs.4,940 crore in FY22.
- IFC (a member of World bank group) reposed trust in the Company by investing Rs.240 crore (\$30 Million) by way of Compulsorily Convertible Debentures (CCDs) on preferential basis.

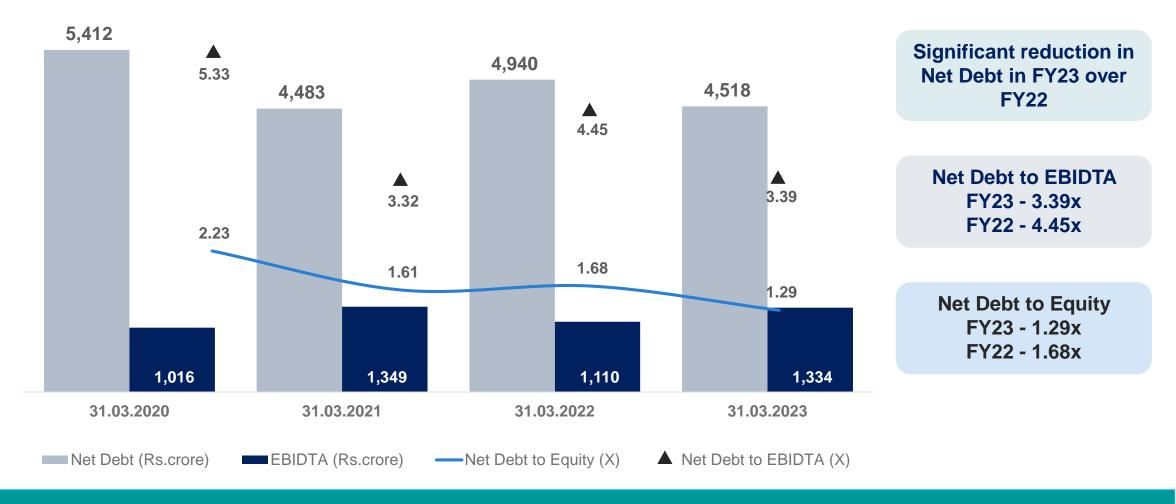
Q4-FY23 Consolidated Financial Performance

INR 3,645 Cr.	INR 331 Cr.	INR 389 Cr.
Growth 10%	Growth -28%	Growth 65%
Revenues (incl. exports)	Exports from India	EBITDA
INR 263 Cr.	INR 112 Cr.	INR 4.37 /share
Growth 95%	Growth ~3x	Growth ~3x
Cash Profit (PBDT)	Profit After Tax	Earnings Per Share

FY23 Consolidated Financial Performance

INR 14,681 Cr.	INR 1,787 Cr.	INR 1,334 Cr.		
Growth 22%	Growth -5%	Growth 20%		
Revenues (incl. exports)	Exports from India	EBITDA		
INR 880 Cr.	INR 263 Cr.	INR 10.64 /share		
Growth 27%	Growth 31%	Growth 25%		
Cash Profit (PBDT)	Profit After Tax	Earnings Per Share		





Continuous journey towards deleveraging to improve overall leverage ratio

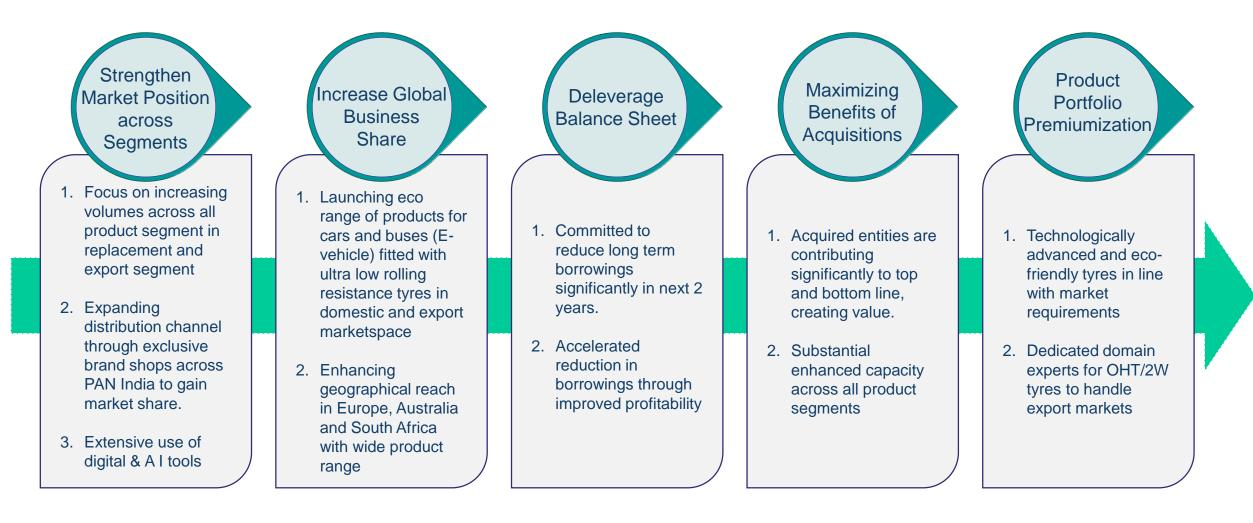


Growth Strategy





Management remains fully committed to implement its strategy to further expand its market presence and gain market share





Sustainability



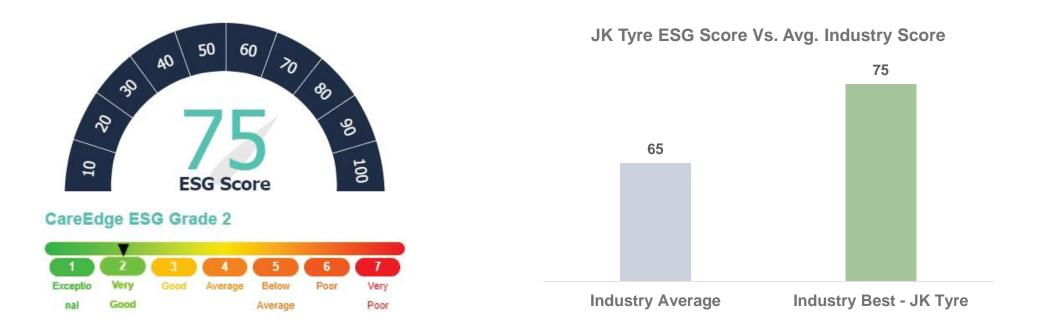
We strengthened our ESG initiatives around 5P's sustainability platform



* Conceptualized by JK Tyre



JK Tyre's ESG performance is driven by strong commitment and performance on majority themes to ensure ESG integration.





Environment (80) – Long term vision on reduction in GHG emissions and water management.



Social (73) – Robust policies and practices to mitigate social risks.



Governance (74) – Well designed policies, disclosures and compliance adherence.



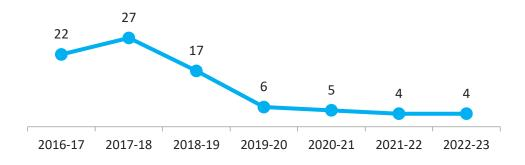
Sustainability initiatives & practices leading to resource conservation and manufacturing excellence

Research & Development Led	 Usage of Bio sourced materials Higher usage of recycled material
Product Development Led	 Continuous improvement in RRC (Rolling Resistance Coefficient) Continuous improvement in tyre dynamics, life and performance
Manufacturing Led	 All plants in India awarded with "Sword of Honour" by British Safety of Council, UK and 3 locations awarded with "Globe of Honour" for highest safety standards GHG Emission – Reduction in Carbon footprints Energy Conservation – Global benchmark Material Conservation – Process waste reduction Raw water usage – Global benchmark Plantation and Alternate Fuel – eCO2 sequestration & Green Coal (Bamboo & Biomass) Manpower Productivity – Improved MDPT Zero Waste to landfill Single Use Plastic free

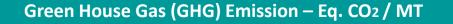
Sustainability – Environment

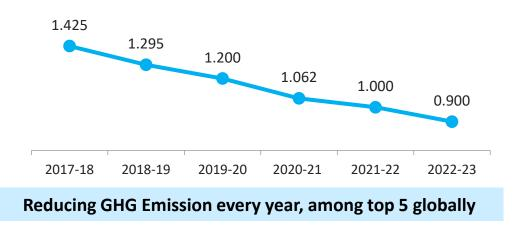




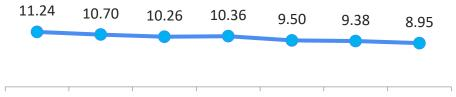


All Plants awarded with "Sword of Honour" by British Safety Council, UK and 3 locations awarded with "Globe of Honour"





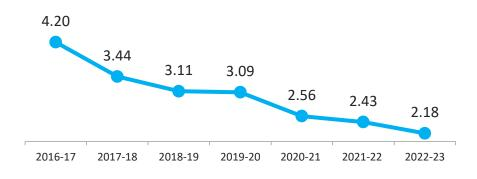
Energy Consumption (GJ / Tonne)



2016-17 2017-18 2018-19 2019-20 2020-21 2021-22 2022-23

World's Lowest energy consumption per ton of finish product, amongst top 3 globally





Lowest Specific Raw Water Consumption Globally

Sustainability – Operational Efficiencies



Specific Power Consumption – Kwh / Kg



2016-17 2017-18 2018-19 2019-20 2020-21 2021-22 2022-23

Reducing Power Consumption trend every year

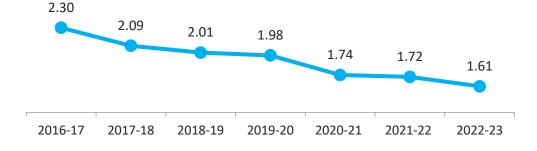
Specific Steam Consumption (Kg / Kg)

"Among the India's top 30 Most Sustainable companies, organized by Business World"

Recognitions to our efforts



" Energy Management Award for exemplary implementation of ISO 50001 Energy Management System Standard by Clean Energy Ministerial "



Achieved the best consumption level in FY23



"National Water Award for Excellence in Energy and Water Management by CII"

Corporate Social Responsibility (CSR)



Livelihood Enhancement	More than 1 lac people benefitted through our projects, viz., skill building, SHGs, agricultural & livestock development etc.
Education	Adult literacy programs in remote villages (over 50,000 beneficiaries), Mysuru prisoners (over 6,000), Adoption of three ITI's (over 5000 students benefitted), road safety awareness campaigns etc. Lakshmipat Singhania School in Jaykaygram, Rajasthan (more than 6,000 students in last one decade)
Healthcare & Sanitation	 HIV/ AIDS prevention programs, reproductive and child health care program "Parivartan", health camps & eye Camps, toilets construction under Swachh Bharat Mission . PSRI Hospital & Research Institute (Multi-speciality state-of-the-art hospital in New Delhi)
Water Conservation & Environment	Construction / De-siltation of water tanks (Benefited >1 Lac farmers) & farm ponds, field bunding and plantation
COVID Management	Donated oxygen plant, oxygen concentrators, hospital beds, medicines, masks, PPE kits, sanitizers, food packets to hospitals, health centers, poor and needy people.
	More than 10 Lac people have been benefitted through our CSR Initiatives.



This presentation has been prepared by JK Tyre & Industries Limited (the "Company" or "JK Tyres") solely for information purposes without any regard to any specific objectives, financial situations or informational needs of any particular person. This presentation may not be copied, distributed or disseminated, directly or indirectly, in any manner. By reviewing this presentation, you agree to be bound by the trailing restrictions regarding the information disclosed in these materials.

This presentation contains statements that constitute forward-looking statements. These statements include descriptions regarding the intent, belief or current expectations of the management with respect to the results of operations and financial condition of the Company. These statements can be recognized by the use of words such as "expects," "plans," "will," "estimates," "projects," or other words of similar meaning. Such forward-looking statements are not guarantees of future performance and involve risks and uncertainties, and actual results may differ from those in such forward-looking statements, as a result of various factors and assumptions which the Company believes to be reasonable in light of its operating experience in recent years. The risks and uncertainties relating to these statements include, but not limited to, risks and uncertainties, regarding fluctuations in earnings, our ability to manage growth, competition, our ability to manage our international operations, government policies, regulations etc. The Company does not undertake any obligation to revise or update any forward-looking statement that may be made from time to time by or on behalf of the Company. Given these risks, uncertainties and other factors, viewers of this presentation are cautioned not to place undue reliance on these forward-looking statements.

No representation, warranty, guarantee or undertaking, express or implied, is or will be made as to, and no reliance should be placed on, the accuracy, completeness, correctness or fairness of the information, estimates, projections and opinions contained in this presentation. Potential investors must make their own assessment of the relevance, accuracy and adequacy of the information contained in this presentation and must make such independent investigation as they may consider necessary or appropriate for such purpose. Such information and opinions are in all events not current after the date of this presentation. Further, past performance is not necessarily indicative of future results. Any opinions expressed in this presentation or the contents of this presentation are subject to change without notice. This presentation should not be construed as legal, tax, investment or any other advice.

None of the Company, any placement agent, promoter or any other persons that may participate in the offering of any securities of the Company shall have any responsibility or liability whatsoever for any loss howsoever arising from this presentation or its contents or otherwise arising in connection therewith.

This presentation and its contents are confidential, and is/are only meant for consumption of its recipient, and should not be distributed, published or reproduced, in whole or part, or disclosed by recipients directly or indirectly to any other person.

This presentation does not constitute or form part of and should not be construed as, directly or indirectly, any offer or invitation or inducement to sell or issue, or any solicitation of any offer to purchase or subscribe for, any securities of the Company by any person in any jurisdiction, including in India, the United States, Australia, Canada or Japan, nor shall it or any part of it or the fact of its distribution form the basis of, or be relied on in connection with, any investment decision or any contract or commitment therefore.

Securities of the Company may not be offered or sold in the United States absent registration or an applicable exemption from registration under the United States Securities Act of 1933, as amended.

This presentation is not a prospectus, a statement in lieu of a prospectus, an offering circular, an advertisement or an offer document under the Companies Act, 2013, the Securities and Exchange Board of India (Issue of Capital and Disclosure Requirements) Regulations, 2009, as amended, or any other applicable law in India, or under any applicable law of any other Country.

1						
	Sanjay Sharma	Sanjeev Aggarwal, CFO				
	JK Tyre & Industries Ltd.	JK Tyre & Industries Ltd.				
	+ 91 11 66001122	+91 11 66001122				
	sanjaysharma@jkmail.com	sanjeev.aggarwal@jkmail.com				

For further information, please contact:



JK TYRE & INDUSTRIES LTD.

HEAD OFFICE

3, Bahadur Shah Zafar Marg, New Delhi – 110 002 T: +91-11-66001112 • F: +91-11-23322059

REGISTERED OFFICE AND WORKS

Jaykaygram, PO-Tyre Factory Kankroli – 313 342, Rajasthan T: 02952-302400/330011 • F: 02952-232018 CIN:L67120RJ1951PLC045966

www.jktyre.com