







INVESTOR PRESENTATION JUNE 2017

Safe Harbour

This presentation and the accompanying slides (the "Presentation"), which have been prepared by JK Tyre & Industries Limited (the "Company"), have been prepared solely for information purposes and do not constitute any offer, recommendation or invitation to purchase or subscribe for any securities, and shall not form the basis or be relied on in connection with any contract or binding commitment whatsoever. No offering of securities of the Company will be made except by means of a statutory offering document containing detailed information about the Company.

This Presentation has been prepared by the Company based on information and data which the Company considers reliable, but the Company makes no representation or warranty, express or implied, whatsoever, and no reliance shall be placed on, the truth, accuracy, completeness, fairness and reasonableness of the contents of this Presentation. This Presentation may not be all inclusive and may not contain all of the information that you may consider material. Any liability in respect of the contents of, or any omission from, this Presentation is expressly excluded.


This presentation contains certain forward looking statements concerning the Company's future business prospects and business profitability, which are subject to a number of risks and uncertainties and the actual results could materially differ from those in such forward looking statements. The risks and uncertainties relating to these statements include, but are not limited to, risks and uncertainties regarding fluctuations in earnings, our ability to manage growth, competition (both domestic and international), economic growth in India and abroad, ability to attract and retain highly skilled professionals, time and cost over runs on contracts, our ability to manage our international operations, government policies and actions regulations, interest and other fiscal costs generally prevailing in the economy. The company does not undertake to make any announcement in case any of these forward looking statements become materially incorrect in future or update any forward looking statements made from time to time by or on behalf of the company.







OUR BOARD



Dr. Raghupati Singhania Chairman & Managing Director

- Dr. Raghupati Singhania
- Arvind Singh Mewar
- Bakul Jain
- Sunanda Singhania
- Kalpataru Tripathy
- Shreekant Somany
- Vimal Bhandari
- Dr. Wolfgang Holzbach
- Bharat Hari Singhania (Managing Director)
- Anshuman Singhania (Whole-time Director)
- Arun K. Bajoria
 (Director & President International Operations)





MANAGEMENT TEAM



Arun K. Bajoria
Director & President –
International Operations



V.K. Misra Technical Director



A.K. Kinra Finance Director



Vikram Malhotra Marketing Director

Anshuman Singhania

Whole-time Director



Dr. R.Mukhopadhyay Director (R&D)



A.K. Makkar Manufacturing Director



Kumar Joshi
Executive Director – JK TORNEL



Sanjiv Saxena VP- Corporate Accounts



Ashish Pandey VP- Materials







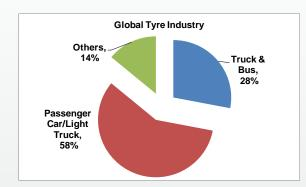
Indian Tyre Industry - Overview

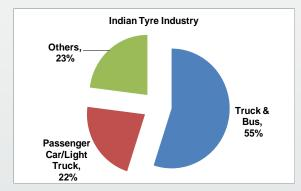
- ❖ Indian Tyre Industry over ₹ 50000 Crs. (US \$ 8 Bn)
- Commercial Tyre segment (Truck/Bus & LCVs)
 - About 75% (by value) of total tyre market
- **Exports** to over 100 countries
- Radialisation
 - Car tyres over 98%
 - Truck tyres 46% (OEM 68%)

For Jan-Mar'17 Qtr.
Domestic - 47%
OEM - 74%

❖ 3 / 4 top Indian players dominate the market

Revenue Segmentation



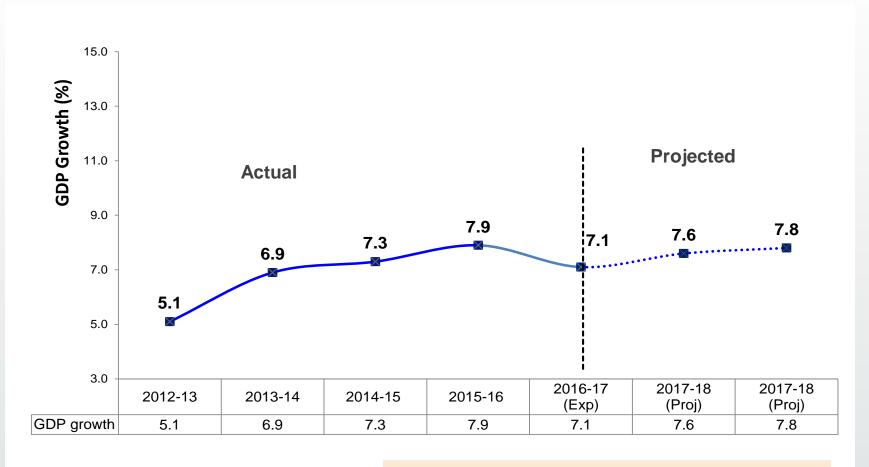








India – GDP Growth

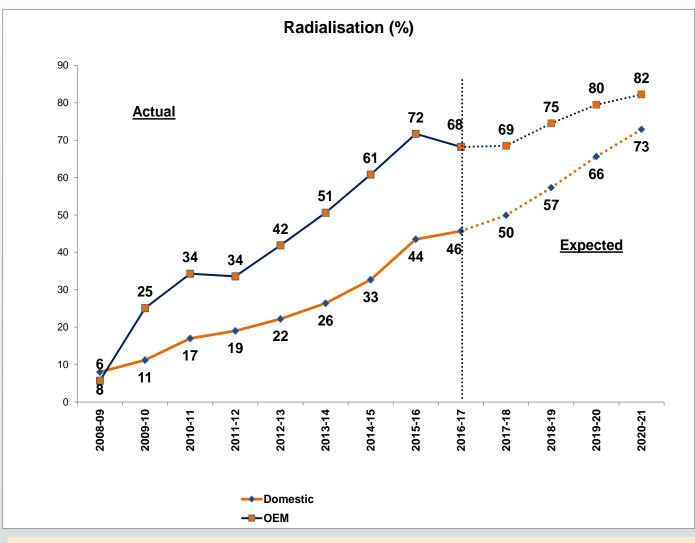


Decline in GDP due to demonetization but India growth story to continue





Truck & Bus Radialisation In India



Radialisation will be driven by :

- Cost Benefit Ratio
- Road Development
- Overload Control
- User Education
- Retreading Infrastructure

For Jan-Mar'17 Qtr.

Domestic - 47%

OEM - 74%

...Radialisation Will Drive Indian Tyre Industry Growth...







JK Tyre - Overview

- Pioneer of Radial Technology in India
- ❖ India's No. 1 Truck/Bus Radial (TBR) manufacturer, Market Share -30% approx.



- Ranked 24th largest tyre manufacturing company
- 12 Manufacturing Plants
- ❖ Total Capacity 33 Mn. Tyres p.a.
- Large Talent pool of about 15000 employees
- ❖ 1st in Asia to receive ISO 50001 certification for energy management, and 2nd in the world
- ❖ 1st company in India to commission India's biggest & foremost research centre - HASETRI

Consolidated Growth

(Five –year CAGR)

| Revenue | 2% | 10% up for FY17 over FY16 |
|-------------|-----|----------------------------------|
| EBITDA | 29% | |
| Gross Block | 19% | |

Manufacturing excellence with world class consistent quality

> JK Tyre become first tyre company in India to have verified Carbon Footprint as per IS -14064







JK TYRE –Outperforms Industry

On basis of Volume Figures in %

2016-17

<u>Industry</u>

JK Tyre*



A. Growth _

7

8



B. Truck Radialisation

46

55



C. Truck Bus Radial Growth

8

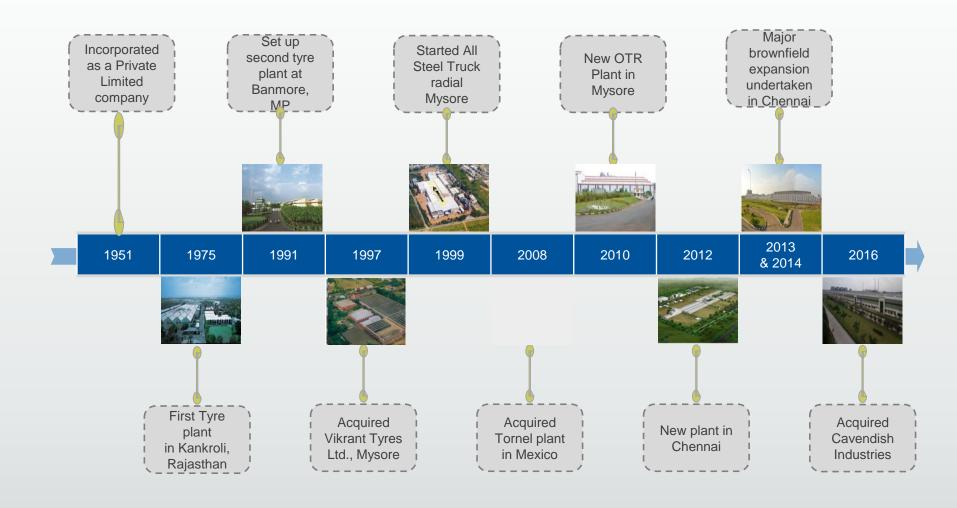
17

[(*) – Including CIL]





JK Tyre – The Growth Journey



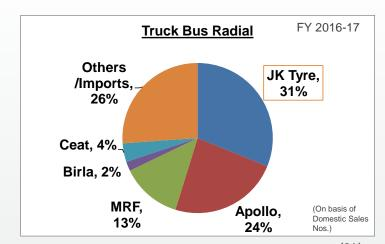




JK TYRE - Radial Leaders of India

- Leadership No.1 position in Truck/Bus Radials
- About 13 million JK Tyre TBRs on the roads
- Truck Radialisation catching up Fast Jan'17-Mar'17 Qtr- 47%
- ♦ OEMs driving Radialisation in Truck & Bus Jan'17-Mar'17 Otr- 74%
- JK Tyre's Major Shift in Sales from Bias to-Radial (On Basis of Total sales Value)





(%)

| Particulars | 13-14 | 14-15 | 15-16 | 16-17 |
|------------------|-------|-------|-------|-------|
| Total (Domestic) | 26 | 33 | 44 | 46 |
| OEM | 51 | 61 | 72 | 68 |

(%)

| Particulars | 13-14 | 14-15 | 15-16 | 16-17 |
|-------------|-------|-------|-------|-------|
| Bias | 54 | 48 | 42 | 39 |
| Radial | 46 | 52 | 58 | 61 |

(%)

| Particulars | 13-14 | 14-15 | 15-16 | 16-17 |
|-------------|-------|-------|-------|-------|
| Bias | 56 | 51 | 42 | 39 |
| Radial | 44 | 49 | 58 | 61 |







Key Competitive Strengths

Highest TBR Market Share

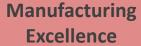
> Extensive Distribution Network

Strong OEM
Presence

Strong presence across globe







Continuous Innovation

R& D Focus

Cost Competitive



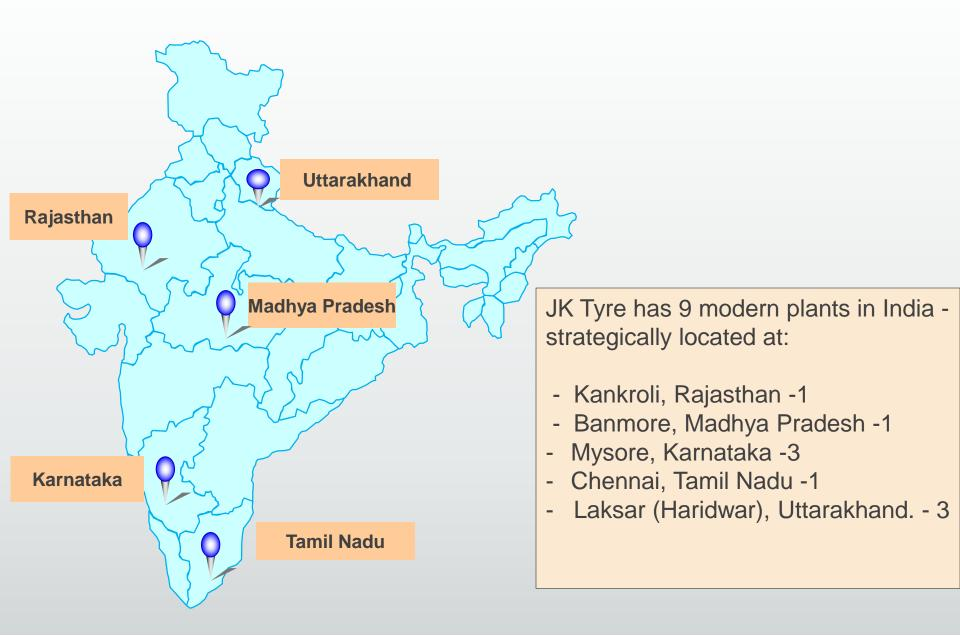








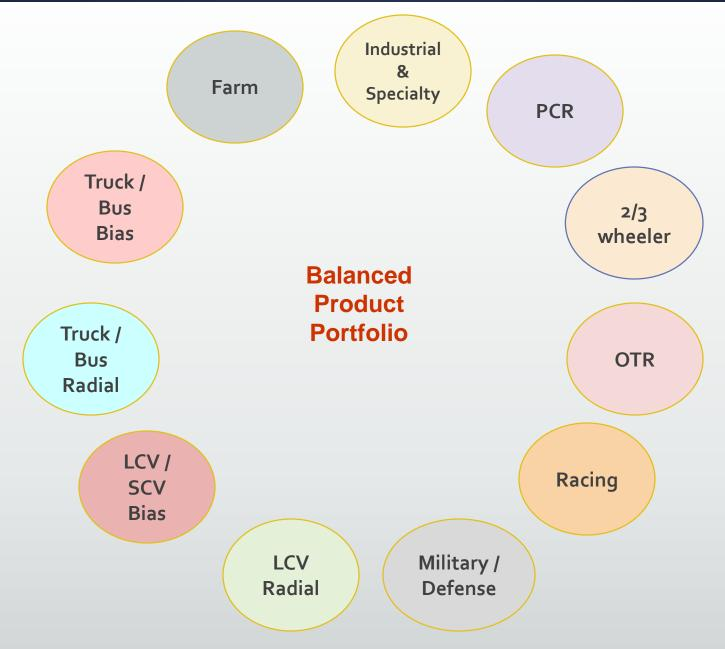
Strategic Manufacturing Locations - India







JK Tyre – Wide Product Range







JK Tyre produces India's Largest OTR Tyre







JK Tyre - Distribution and Service Network

141 JK Tyre Selling Points

4000 Dealers across India

- 1000 exclusive



30 JK Tyre Truck Wheels

Fully equipped Truck Tyre
service centre
For enhancing customer
experience by offering Total
Tyre Solution



230 JK Tyre Steel Wheels

Exclusive Passenger Car Tyre Retailing



11 Xpress Wheels

for Small Towns & Semi Urban Markets



Also caters to 2/3 wheeler

Over 1000 Fleet Management

Direct Partnership with Fleet
Owners



- As on 31.3.17







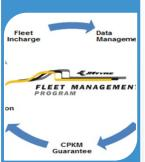
JK Tyre - Total Solution: For Fleet acquisition



Expert Products



Truck Wheels
Expert
Tyre Care



Fleet
Management
Expert
services



CRM Expert Relationship



Retread

Expert Total

Life



Expert Associations



Total Solution







JK Tyre - Key Partners to Leading OEMs...



















India/Mexico







JK Tornel, Mexico



Truck



























Tractor













India/Mexico





OTR























Partnerships in Offing





















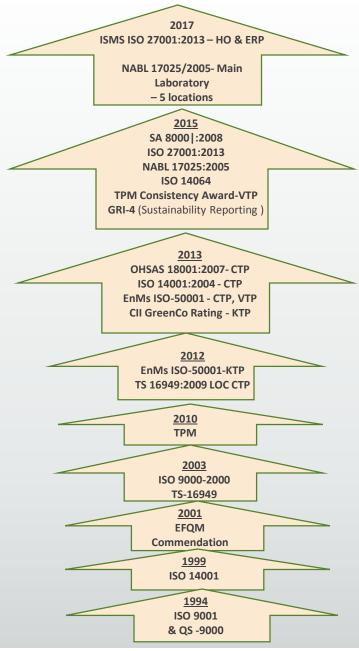




JK Tyre - Quality Excellence Journey



TPM Consistency Award 2015" by Japan Institute of Plant Management (JIPM) – JK Tyre & Industries Limited, Vikrant Tyre Plant, Mysuru.





Brand Building – Racing

The legend of Racing in India

JK Tyre acquired Formula BMW Series

- ❖Rechristened "JK Racing Asia Series" (JKRAS)
- Created history in Indian Motorsport
- First Indian company to acquire an FIA (Fédération Internationalede l'Automobile) accredited series













JK Tornel, Mexico – a Strategic Acquisition







Low cost acquisition of additional capacity

Free access to NAFTA & other trade blocks

Enlarge JK Tyre's global footprint

North America and emerging Latin America markets



JK Tornel - Mexico

❖ Capacity:

8.0 Mn Tyres p.a.

❖ No of Plants :

3 plants in Mexico (Azcapotzalco, Tultitlan & Hidalgo)

- Present Market
 Share:
- Truck Bias : 91%
- LCV Bias : 84%
- Passenger Line Radials : 9%
- LTR : 6%

*Product range

- Passenger Car Radial
- Truck Radial (outsourced)
- Light Truck Radial
- Truck Bias
- · Light Truck Bias
- Farm Tyres
- Industrial Tyres

- ❖ Significantly improved operation in last 9 years through :
- Tornel awarded 'Outstanding Quality Award winner' by Chrysler
- Enhanced capacity utilisation (40% to 70%)
- Improved Plant efficiencies
- Enhanced market share across all products
- Awarded " **Superbrand**", 2015

Entered OEM Ist time

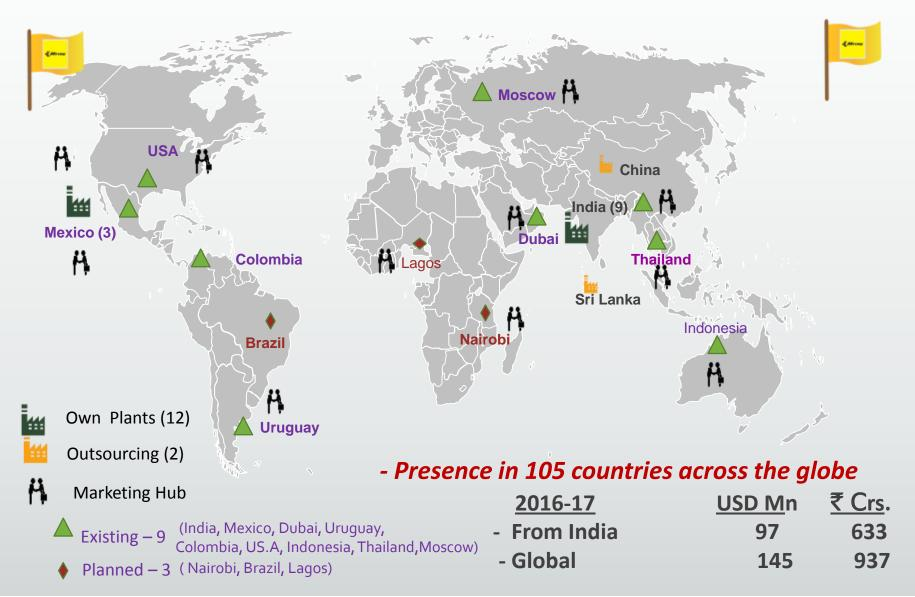
- Chrysler
- Nissan Car/Light Truck Radial (LTR)
- John Deere Farm
- Case New Holland (CNH)

| Financials (Apr'16- Mar'17) Audited | Mn Pesos | ₹/Crs. |
|--|-------------|--------|
| Sales | 3497 | 1218 |
| EBITDA | 394 | 114 |
| PBT | 129 | 44 |
| PAT | 67 | 22 |





JK Tyre: Global Footprint







Capacity

12 Tyre Plants

❖ India -9

- Kankroli, Rajasthan
- Banmore, Madhya Pradesh
- Mysore, Karnataka -3
- Chennai, Tamil Nadu
- Laksar, Haridwar 3

❖ Mexico -3

- Azcapotzalco In Mexico City
- Tultitlan
- Hidalgo

Combined Facility

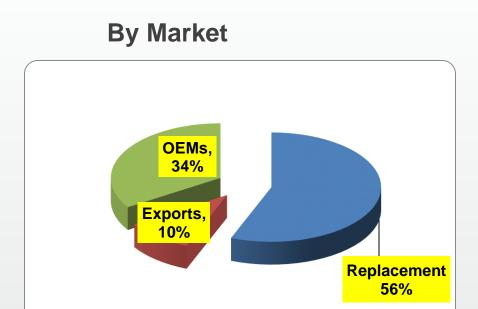
| | | | | | | Lac Nos. p.a. |
|-------|------------------------------------|--------|-------|------------------|-------------------|------------------------------|
| S.No. | Particulars | JKTIL | CIL | Total - India | Tornel, Mexico | Total - India & Mexico |
| 1 | Truck Bias | 18.11 | 7.00 | 25.11 | 3.01 | 28.12 |
| 2 | Truck Radial | 22.65 | 11.99 | 34.64 | | 34.64 |
| | Total Truck | 40.76 | 18.99 | 59.75 | 3.01 | 62.76 |
| 3 | Passenger Line Radial | 98.85 | | 98.85 | 52.00 | 150.85 |
| 4 | 2/3 Wheeler | | 63.02 | 63.02 | | 63.02 |
| 5 | Others (LCV,Car, Farm -Bias & OTR) | 22.27 | 7.48 | 29.75 | 24.85 | 54.60 |
| 6 | Total | 161.88 | 89.49 | 251.37 | 79.86 | 331.23 |
| 7 | Tons per day (TPD) | 1054 | 470 | 1524 | 300 | 1824 |
| | % TPD to Total | 58 | 26 | 84 | 16 | 100 |





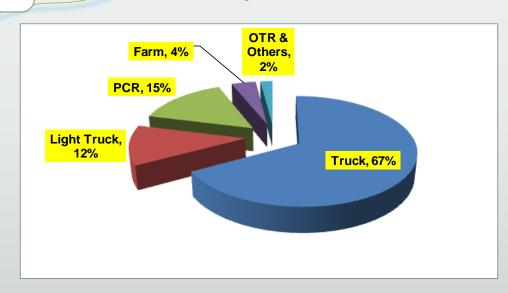


JK Tyre - Revenue Segmentation





By Product Line





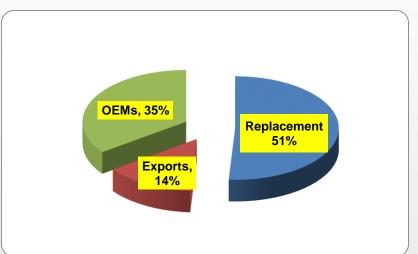




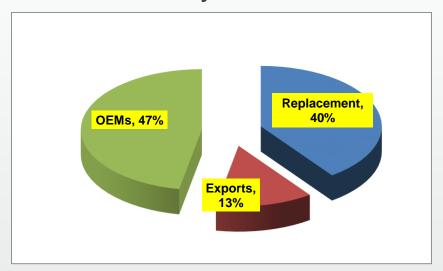
JK Tyre - Current Customer Mix

(Apr'16 – Mar'17) (Nos.)

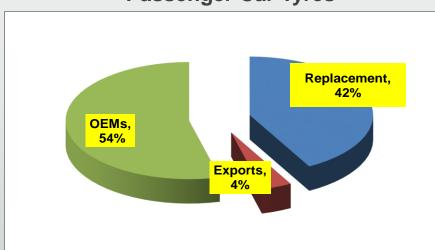
Truck & Bus Tyres



Truck Radial Tyres



Passenger Car Tyres







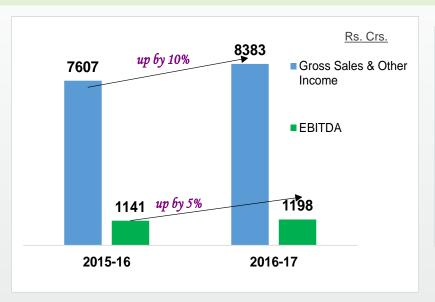



Highlights
FY 2016-17



Key Achievements 2016-17

❖ 10% Increase in Turnover for FY 17 (Consolidated)





- Consolidated Gross Sales of Rs. 2356 crs. in Q4FY17Growth ~ 23% (yoy)
- Consolidate Gross Sales of Rs. 1000 crs.+ in Mar'17
- Exports (consolidated) to over 100 countries
 - ✓ 2016-17 Rs. 937 crsGrowth ~ 11%
 - ✓ 2015-16 Rs. 847 crs.

[(*) – Including CIL]







Key Achievements 2016-17

Operating efficiencies achieved:

| Particulars | Unit | FY17 | FY16 |
|-----------------------|-------------|------|------|
| Energy Costs | Rs./MT | 8434 | 8588 |
| Water Consumption | Ltrs/Ton | 2.8 | 3.5 |
| Manpower Productivity | Mandays/Ton | 9.5 | 10.1 |

✓ Among the top 4 energy efficient tyre companies in the world and most water efficient across all tyre companies

Energy Cost Savings – Rs. 4.2 crs p.a.

Optimization of Storage Space & Logistics cost savings - Rs. 7 crs. p.a

√ 3 MW Rooftop Solar Project completed at CTP

Biggest Grid synchronised Roof top Solar installation in Tamil Nadu



21% of Energy requirement being met through Renewable Sources (Target: 37% for FY18)







CAVENDISH

Laksar (Haridwar)

- ❖ JK Tyre & Industries acquired Cavendish Industries ..effective 13th April, 2016, at an EV of Rs. 2170 crs.
- CIL acquisition gives JK Tyre strategic entry into 2/3 Wheeler Category
- ❖ Product line: TBB tyres, TBR tyres, 2-3W tyres, Tractor tyres, Tubes &Flaps
 - Truck Bias: 7 Lacs
- ❖ Capacity 89 lacTyres p.a. → Truck Radial: 12 Lacs
 - Non-Truck Bias: 7 Lacs
 - 2/3 Wheeler: 63 Lacs
- ❖ Laksar plant is an excise benefit zone -excise exemption of 10 years (upto 2020)







Entry in Fast growing 2/3 wheeler segment

- Completed Acquisition of Cavendish Industries Ltd. (CIL)
 - Operations of CIL Turned Around in 1st Year itself
- Launched a premium 2/3 Wheeler tyre 'BLAZE' well received & volume increasing month by month





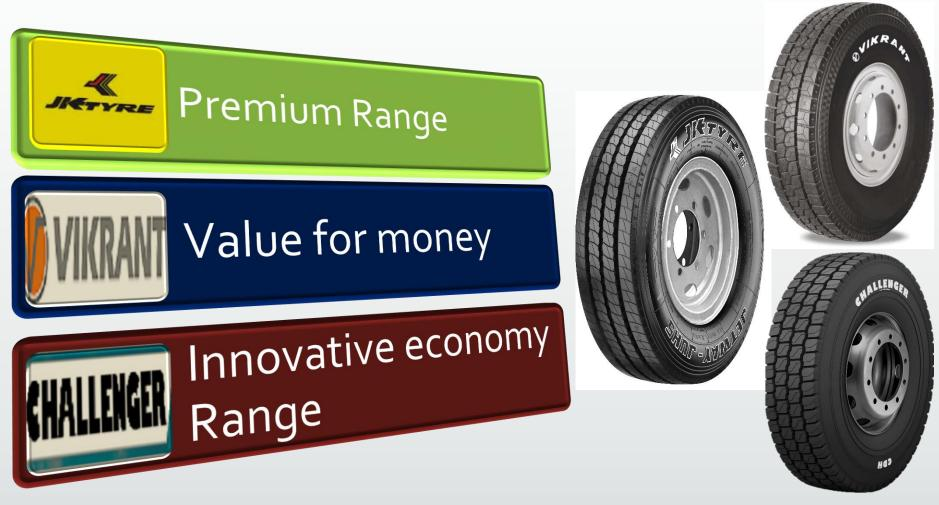








The only company in India to have three tier Brand strategy

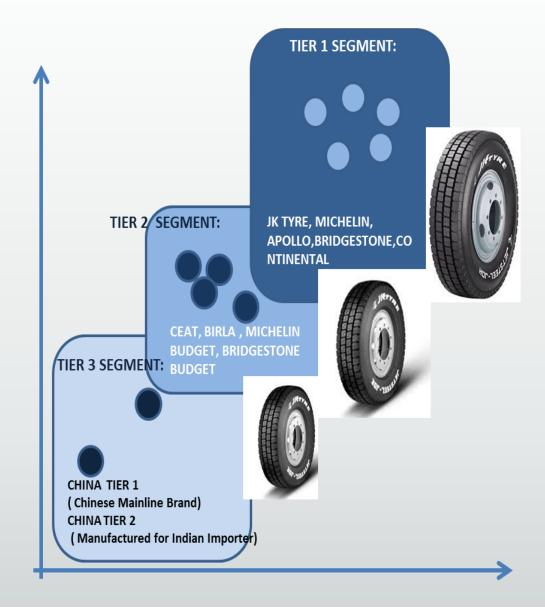


- A Strategic Move to synchronize with Market Requirement to have Three Different Brand Portfolio at different Price Points.
- Technology evolved to Develop products to meet the Challenging Requirements.





JK Tyre Product Basket: Tyre for every price point







Key Achievements 2016-17 (Cont.)

- 131 New Products for domestic & International markets (OE and Replacement)
 - TBR − 25
 - PCR: India -47, Mexico 27
- 28 New Products for 2/3 wheeler for Indian Market

| New Products Launched | | |
|--------------------------|---------|--|
| 40 | 2011-12 | |
| 62 | 2012-13 | |
| 65 | 2013-14 | |
| 63 | 2014-15 | |
| 121 | 2015-16 | |
| 159 | 2016-17 | |



- In August 2016, rolled out 10 millionth TBR at Mysuru plant,
 - ...unparalleled feat by any Indian Tyre Co.





Key Achievements 2016-17 (Cont.)

- Launched New Format in FY 2016-17
 - ✓ Xpress Wheels for Small Towns & Semi Urban Markets (11)
 - ✓ JK Tyre Retread Centre Franchisees (12)



Response to demonetization -Going Cashless –

Tied up with Paytm for PCR tyre, selling through online



- IT ERP System shifted to SAP HANA
 - In memory database for faster processing







Key Achievements 2016-17 (Cont.)




- ✓ Industry Leadership Award by Indo-American Chamber of Commerce
- ✓ 'Distinguished Fellow of IOD for 2016' by The
 Institute of Directors (IOD), India
- ✓ Listed in the list of 100 Top CEOs of the Country
 by Business Today Magazine





JK Tyre

- ✓ Awarded 'Superbrand 2016-17'...First & Only Tyre Superbrand in India having selected 6 times in row, since 2004
- ✓ Most Trusted Brand 2017 by Reader's Digest
- ✓ Selected Amongst India's fastest growingCompanies by Business World





Technology: All solutions under one roof

State of the Art R&D

- All facilities under one roof
- HASETRI : Elastomer & Tyre Research & Development
- Tech Center: Product Design, Project Management, Benchmarking and Key Account Management
- Central Test Centre Enhanced with new high end test capabilities



'Raghupati Singhania Center of Excellence'



Raghupati Singhania Centre of Excellence for Tyre and Vehicle Mechanics

"A Joint Venture R&D Center" at IIT Madras, Chennai

One of the India's biggest Academia – Industry partnership for Advanced Research





Transforming JK Tyre Supply Chain (2016-17)

- Increase in product availability across all selling locations (from 72% to 95%)
- * 15 MODEL warehouses created (best warehouse practices being followed)
- Savings in Logistics cost (Rs 7 crores)
- IT enabling entire supply
 - increased efficiencies & reduced redundancies
- Use of SAP in
 - OE just-in-time warehouses
 - export order management
 - fulfillment process
 - reduced lead times & end to end visibility
- Reduction in export port stock & overall FG Inventory
- Significant improvement in internal/external customer experience by streamlining various processes





NETWORK OPTIMIZATION in logistics/warehousing with new GST regime

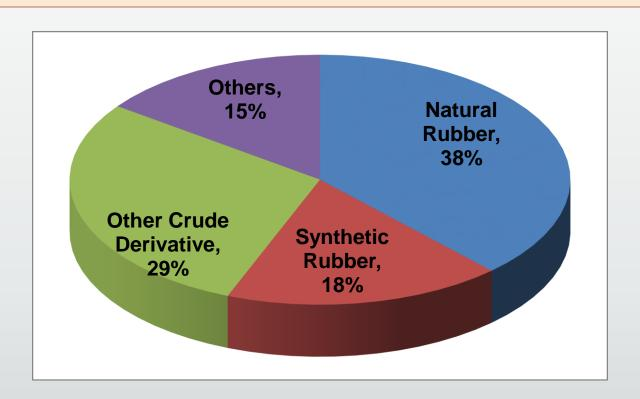






Key Raw materials

Raw Material Composition (by value) - 2016-17







Corporate Social Responsibility













- Livelihood enhancement: Skill building trainings, Self Help Groups, agricultural improvement & livestock development.
- Education: Adult literacy programs in remote villages & Mysuru prison, Adoption of ITI's and schools, road safety awareness & Lakshmipat Singhania school in Jaykaygram
- Healthcare & sanitation: HIV/ AIDS prevention program, Reproductive and child health care program "Parivartan", Health camps & eye camps, toilets construction under Swach Bharat Mission & Pushphawati Singhania Research Institute.
- Water conservation & Environment: Construction/ de-silting of water tanks & farm ponds, field bunding and plantation





